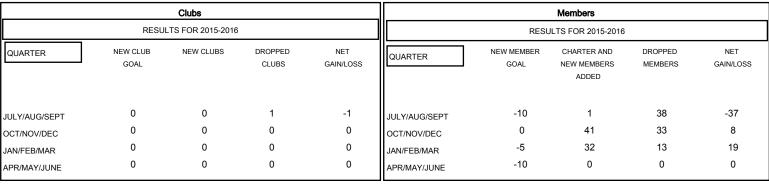


## MONTHLY MEMBERSHIP PROGRESS REPORT

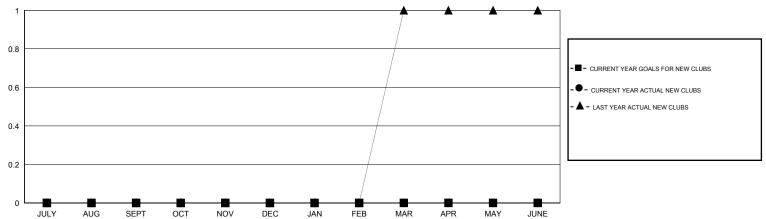
## District A 2

Results as of: 3/31/2016

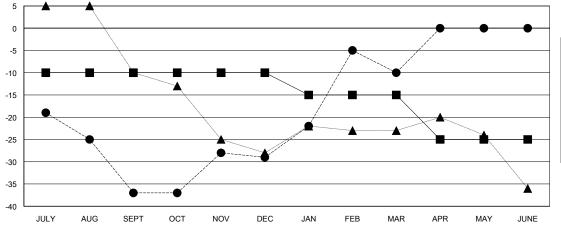
**CHRIS LEWIS LOCATION ONTARIO**  $\mathsf{GMT}\;\mathsf{CA}\;2$ 



## GOALS AND ACTUAL NEW CLUBS CUMULATIVE



## GOALS AND ACTUAL MEMBERS CUMULATIVE



| -■- CURRENT YEAR GOALS FOR NEW |  |
|--------------------------------|--|
| MEMBERS.                       |  |

CURRENT YEAR ACTUAL MEMBERS

- LAST YEAR ACTUAL MEMBERS

| DROPPED CLUBS: 1 |    | 26 CLUBS OF 43 ADDED 1 OR MORE<br>NEW MEMBERS | GENDER DISTRI       | GENDER DISTRIBUTION                    |  |
|------------------|----|---|---------------------|--|--|
|                  |    |   | MALE                | 1,118 (88.80%                          |  |
|                  |    |   | FEMALE              | 141 (11.20%)                           |  |
| DROPPED MEMBERS  |    |   |                     |  |  |
| DECEASED         | 14 | OLIOK HEDE EOD HEALTH                         |                     |  |  |
| CLUB CANCELLED   | 0  | CLICK HERE FOR HEALTH ASSESSMENT DATA         | FAMILY UNIT MEMBERS | FAMILY UNIT MEMBERS  HEAD OF HOUSEHOLD |  |
| OTHER            | 70 |   | HEAD OF HOUSEHOLD   |  |  |
| TOTAL            | 84 |   | NON-HEAD OF HOUSE   | HOLD                                   |  |

122 60 62